LIBRATONE **ZIPP**

OWNER'S MANUAL

For manuals in other languages please visit **www.libratone.com/manual**

CONGRATULATIONS!

| 4 | FullRoom™ |
|----|--|
| 5 | AirPlay / PlayDirect™ |
| 6 | Introduction |
| 8 | Quick AirPlay Setup (Wi-Fi) |
| 10 | Music on the go - PlayDirect |
| 12 | Setup AirPlay - iPhone, iPad or iPod touch (Wi-Fi) |
| 20 | Setup AirPlay - Mac/PC (Wi-Fi) |
| 28 | DLNA - Android or Windows |
| 29 | Libratone app |
| 30 | Factory reset |
| 31 | Battery charging |
| 32 | Cover change |
| 33 | Troubleshooting / Register / Warranty |
| 34 | Speaker specs |

YOU HAVE TAKEN A LEAP OF FAITH. A step towards a world of wireless bliss. It takes a great deal of courage to liberate yourself from the shackles of speaker cables and ordinary stereo systems. But you have jumped right into it. **FOR THIS WE SALUTE YOU.**

We have done everything in our power to make your Libratone sound system as simple and user friendly as possible. Hopefully this manual will answer any questions you might have.

Thank you for buying our product. Thank you for joining the revolution.



Libratone Zipp is based on a patent-pending audio technology. We call it FullRoom™ sound. Allow us to explain:

Regular speakers have closed cabinets. They push the sound waves in one direction - forward. Libratone Zipp, on the other hand, plays like an acoustic instrument, dispersing sound waves in multiple directions giving you a 360° sound experience.

Libratone Zipp has no front or back. This means that wherever the speaker is placed, the round shape assists the stereo sound and encapsulates everyone around in sound. We call it the **social speaker**.

MUSIC AT HOME

♠ AIRPLAY

AirPlay is a technology designed by Apple to transmit audio and video instantly from source to source within a Wi-Fi network. Once AirPlay is installed, you can stream from iTunes - both on Mac and PC - or you can use your iOS devices: iPad, iPhone or iPod touch. This means that you have your entire music and movie library in the palm of your hand, ready to be set free.

MUSIC ON THE GO

PlayDirect

Libratone PlayDirect[™] is AirPlay to go. It allows you to stream your music wirelessly in non-Wi-Fi areas from PC/Mac or your iOS devices: iPad, iPhone or iPod touch. Libratone PlayDirect[™] technology creates a direct network connection between your speaker and music device making Libratone Zipp the ideal portable speaker anywhere you go.

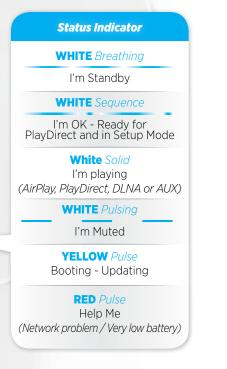
INTRODUCTION Volume Button Up/Down

Press or Hold

Logo Button

Mute/UnMute or Wake Me Up Press

> Sleep / Power off Hold





GREEN *Pulse* Battery charging

GREEN Solid Battery fully charged

RED Solid Low battery - less than 10%



SETUP AIRPLAY WITH USB CABLE

- Press the Libratone **"Logo Button"** to turn it on.
- Connect your iOS device (iOS 5 or later) and Libratone Zipp with a USB cable.
- Press and hold the "PlayDirect" button until "Share Wi-Fi Settings" pops up.
- Press "Allow" on your device and wait for Libratone Zipp to reboot ${\it Q}$



- Swipe from the bottom of the display to access Control Center. 5
- Press the **"AirPlay"** icon and choose your speaker. **6**7
- Select **"Music"** and set your music free.

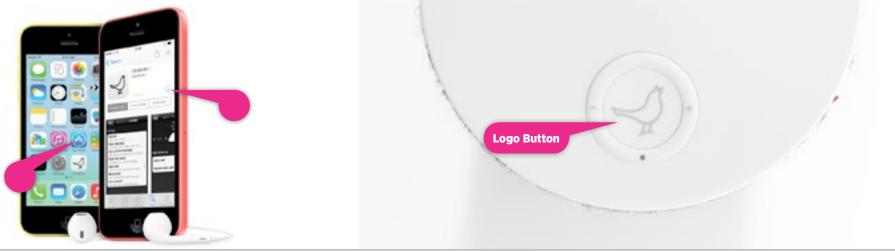


MUSIC ON THE GO - PLAYDIRECT

- Press the Libratone "Logo Button" to turn it on.
- Press the **"PlayDirect"** button and wait. 2
- When the "Status Indicator" shows the WHITE PlayDirect sequence, you're ready to proceed.
- Open "Settings" and press "Wi-Fi" connections on your iPhone. 3

- Choose the **"Libratone"** network.
- Swipe from the bottom of the display to access Control Center. 6
- Press the **"AirPlay"** icon and choose your speaker. 🕖
- Select **"Music"** and set your music free.





LIBRATONE APP

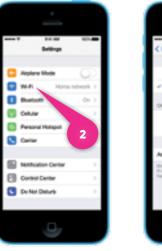
Download the **"Libratone"** app from Apple's App Store.

TURN ON YOUR LIBRATONE ZIPP

- Press the Libratone **"Logo Button"** to turn it on.
- 중 Make sure your home Wi-Fi is up and running and within range of both your speaker and iPhone.







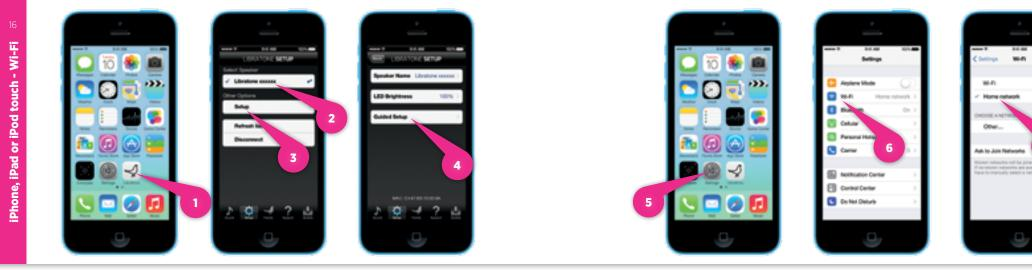


PUT YOUR SPEAKER IN SETUP MODE

- Press the **"PlayDirect"** button and wait.
- When the "Status Indicator" shows the WHITE PlayDirect sequence, you're ready to proceed.

FIND YOUR SPEAKER

- Open "Settings" and press "Wi-Fi" connections on your iPhone. 12
- Choose the **"Libratone"** network. 3




SETUP YOUR LIBRATONE ZIPP

- Open "Libratone" app, "Select Speaker" and press "Setup". 126
- Click "Guided Setup" 4
- Type in your Speaker name, select your Home Wi-Fi network and enter Password (if needed).
- Click "Apply settings".

RE-CONNECT TO YOUR HOME NETWORK

- Open "Settings" and press "Wi-Fi" connections on your iPhone. 56
- Choose your Home Wi-Fi network. 🕖

Your iPhone may do this automatically.






YOUR SPEAKER IS READY!

If the **"Status Indicator"** is breathing WHITE you're alright! And you're ready for AirPlay.

If it's not, go to page 14 and start over or visit: www.libratone.com/faq for support.

- Swipe from the bottom of the display to access Control Center. 1
- Select "AirPlay" icon. 2
- Choose your speaker.
- Select **"Music"** and set your music free. 4



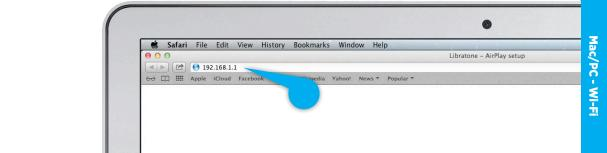
TURN ON YOUR LIBRATONE ZIPP

- Press the Libratone **"Logo Button"** to turn it on.
- ← Make sure your home Wi-Fi is up and running and within range of both your speaker and Mac/PC.

PUT YOUR SPEAKER IN SETUP MODE

• Press the "PlayDirect" button and wait until the "Status Indicator" starts breathing WHITE.

Mac/PC - Wi-Fi





Currently connected to:

Home network

Wireless Network Connection

Open Network and Sharing Center

Home network

44

Connected

FIND YOUR LIBRATONE ZIPP NETWORK

🛜 Tue 1:32 PM 🔍 📰

MAC

- Open "Wi-Fi" connections on your Mac/PC.
- Choose the "Libratone" network.

Wi-Fi: On

Turn Wi-Fi Off

✓ Libratone xxxxxx

Create Network

Join Other Network...

Open Network Preferences...

ENTER YOUR SPEAKER SETUP PAGE

- Open your browser.
- Type **192.168.1.1** in the browser and press **"ENTER"**.





SETUP YOUR SPEAKER

• Type in: Speaker name, your Home Wi-Fi network and Password (if needed).


Marthesis Ar

• Click "Apply settings".

CONNECT TO YOUR HOME NETWORK

- Open "Wi-Fi" connections on your Mac/PC.
- Choose your Home Wi-Fi network.

Your Mac/PC may do this automatically.





If the "Status Indicator" is breathing WHITE you're alright! And you're ready for AirPlay.

If it's not, go to Page 21 and start over or visit: www.libratone.com/faq for support.



- Open **"iTunes"** on your Mac/PC.
- Click "AirPlay" icon and choose your speaker.
- Select "Play" and set your music free.

edlna

DLNA

Built-in DLNA technology allows you to stream music to your Libratone speaker from most devices using Android, Windows 7 or Windows 8.

For more info go to www.libratone.com/dlna

LIBRATONE APP



Add another dimension to your Libratone Zipp by downloading the free Libratone app from Apple App Store to your iOS device.

The Libratone app keeps your speaker firmware up to date and allows you to customize the sound to your music style and acoustic surroundings - and thereby enhancing the FullRoom experience.

The Libratone app is also available for Android.







FACTORY RESET

To clear all speaker settings on your Libratone Zipp you need to perform a factory reset.

- Press and hold the **"PlayDirect"**, **"AirPlay"** and the **"Logo Button"** simultaneously until the **"Status Indicator"** starts to pulse yellow, then release buttons.
- When the "Status Indicator" starts pulsing white, your speaker is reset to factory settings.

BATTERY CHARGING

Connect the power adapter into a working electrical outlet. Plug-in the other end of the power adapter into the bottom of your Libratone Zipp speaker. The **"Battery Indicator"** starts pulsing green. Leave it connected to mains until the **"Battery Indicator"** light turns solid green, which indicates that it is fully charged. A full charge takes approximately 1½-2 hours.

COVER CHANGE

Gone are black speaker boxes! Libratone Zipp comes in all colors of the rainbow. Can't decide on a color? Don't worry! The wool covers are sold separately and can be changed instantly.

When changing the speaker cover on Libratone Zipp: "Gentle is the name of the game".

- Place the speaker on your lap and unzip the cover.
- Turn the handle upwards.
- Gently pull down the cover around the connector panel towards the speaker bottom.
- Gently unhook the cover from the bottom of the connector panel.
- Loosen the cover from the top of the connector panel.
- Remove the wool cover from the speaker by leading the handle through the hole.

To dress the speaker again, follow the above steps backwards.

TROUBLESHOOTING

Our hearts and souls are in your Libratone Zipp. However, if it's acting up and you can't find your answer here, please visit our support page at:

www.libratone.com/support

REGISTER

To help us give you the best service possible, we encourage you to register your product at: www.libratone.com/**register**

WARRANTY

Don't worry. Your Libratone Zipp is covered by our warranty. Since the warranty follows national laws, it differs from country to country. For warranty information regarding your country please visit:

www.libratone.com/warranty

Warranty information is occasionally printed on your invoice as well.

TECHNOLOGY

Wireless active speaker with built-in Digital Signal Processing and Digital Amplification. Implements Libratone patent pending FullRoom[™] acoustic technology for exceptional sound performance.

WIRELESS

AirPlay lets you stream audio wirelessly from your iPad (3rd generation), iPad 2, iPad, iPhone 4S, iPhone 4, iPhone 3GS, iPod touch (4th and 3rd generations) with iOS 4.3.3 and iTunes 10.2.2 (Mac and PC) or later.

INPUTS

AirPlay, PlayDirect, DLNA, USB audio (iPod, iPhone and iPad) and 3.5 mm audio minijack for analog sound.

DRIVE UNITS

1x4" bass and 2x1" ribbon based tweeter.

AMPLIFIER

60W total. 2.1 Stereo system with FullRoom DSP optimization and Full Digital Amplification.

ACOUSTIC PERFORMANCE Frequency range: 60-20.000 Hz. Max. output: 96 dB SPL/ 1m.

POWER

110-230 Volt AC, 50/60Hz. Power consumption 40W external charger.

BATTERY PLAYING TIME

Up to 8 hours wired, up to 4 hours wireless.

DIMENSIONS H: 26.0 cm. Ø: 12.2 cm H: 10.2 inch. Ø: 4.8 inch

WEIGHT 1,8 kg. / 4 pounds.

US. 1.4

THIS IS IT! TIME TO SET YOUR MUSIC FRFF WE WISH YOU GODSPEED Gdlna



AirPlay, the AirPlay logo, iPad, iPhone, iPod and iPod touch are trademarks of Apple Inc., registered in the U.S. and other countries. Libratone and FullRoom are registered trademarks of Libratone A/S.

LIBERTY LIBRATONE

DIFFERENT SPELLING. SAME MEANING.